CENTRAL & EAST BROOKLYN MARKET REPORT Q12021

IPRG









	ADDRESS	SALE PRICE	TOTAL UNITS	NEIGHBORHOOD
0	491 East 52nd Street	\$4,250,000	39	East Flatbush
2	649 Vermont Street	\$1,110,000	5	East New York
3	1064 Rogers Avenue	\$1,750,000	6	Flatbush
4	616 Crescent Street	\$1,100,000	6	East New York
6	268 Linwood Street	\$1,050,000	6	East New York
6	553 East 26th Street	\$1,050,000	4	Flatbush

^{*} Transactions between \$1,000,000-\$50,000,000 from January 1, 2021 - March 31, 2021

COMPLETE MUTLIFAMILY MARKET METRICS

TRANSACTIONS SOLD

\$10.31M

\$ VOLUME SOLD

66

UNITS SOLD

For More Information, Contact:

^{*} Zip Codes: 11203, 11207, 11208, 11210, 11213, 11218, 11225, 11226, 11236

^{*} Neighborhoods include: Crown Heights South, Cypress Hill, East New York, East Flatbush, Flatbush, Kensington, Prospect Park, Prospect-Lefferts-Gardens



ADDRESS	SALE PRICE	TOTAL UNITS	NEIGHBORHOOD
1 783-793 Utica Avenue	\$1,800,000	8	East Flatbush

COMPLETE MIXED-USE MARKET METRICS

TRANSACTIONS SOLD

\$1.80M

\$ VOLUME **SOLD**


UNITS SOLD

For More Information, Contact:

^{*} Transactions between \$1,000,000-\$50,000,000 from January 1, 2021 - March 31, 2021

^{*} Zip Codes: 11203, 11207, 11208, 11210, 11213, 11218, 11225, 11226, 11236

^{*} Neighborhoods include: Crown Heights South, Cypress Hill, East New York, East Flatbush, Flatbush, Kensington, Prospect Park, Prospect-Lefferts-Gardens







533 ALBANY AVE

ADDRESS	SALE PRICE	TOTAL BSF	NEIGHBORHOOD
1512 Union Street	\$2,350,000	11,580	Crown Heights South
352-362 Shepherd Avenue	\$1,700,000	30,000	East New York
3 533 Albany Avenue	\$1,230,000	8,556	PLG

^{*} Transactions between \$1,000,000-\$50,000,000 from January 1, 2021 - March 31, 2021

COMPLETE DEVELOPMENT SITE MARKET METRICS

TRANSACTIONS SOLD

\$5.28M

\$ VOLUME SOLD

50,136

UNITS SOLD

For More Information, Contact:

^{*} Zip Codes: 11203, 11207, 11208, 11210, 11213, 11218, 11225, 11226, 11236

^{*} Neighborhoods include: Crown Heights South, Cypress Hill, East New York, East Flatbush, Flatbush, Kensington, Prospect Park, Prospect-Lefferts-Gardens

YEAR OVER YEAR

COMPARED TO Q1-2020

**Summary of Q1 Transactions in Central & East Brooklyn



PLG & CROWN HEIGHTS SOUTH & PROSPECT PARK

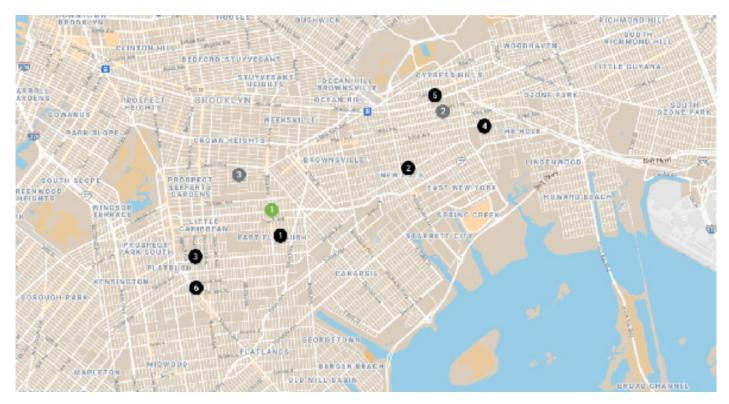
	MULTIFAMILY	MIXED-USE	DEVELOPMENT	
\$/SF	NO MULTIFAMILY SALES	NO MIXED-USE SALES	\$173/BSF +4% YOY	
\$/UNIT	NO MULTIFAMILY SALES	NO MIXED-USE SALES	-	

FLATBUSH & KENSINGTON

	MULTIFAMILY	MIXED-USE	DEVELOPMENT
\$/SF	\$339 +61 YoY	NO MIXED-USE SALES	NO DEVELOPMENT SALES
\$/UNIT	\$227,083 +45% YoY	NO MIXED-USE SALES	-

CITY LINE & CYPRESS HILL & EAST FLATBUSH & EAST NEW YORK

	MULTIFAMILY	MIXED-USE	DEVELOPMENT	
\$/SF	\$206 -30% YoY	\$330 -5% YoY	\$57/ BSF -41% YoY	
\$/UNIT	\$173,327 -21% YoY	\$225,000 -34% YoY	-	



MULTIFAMILY

- 491 East 52nd Street
- **2** 649 Vermont Street
- 1064 Rogers Avenue
- 616 Crescent Street
- 268 Linwood Street
- 553 East 26th Street

MIXED USE

1 783-793 Utica Avenue

DEVELOPMENT SITES

- 1512 Union Street
- 2 352-362 Shepherd Avenue
- 533 Albany Avenue

CENTRAL & EAST BROOKLYN TEAM



DEREK BESTREICH 718.360.8802 DBestreich@IPRG.com



STEVE REYNOLDS 718.360.8807 SReynolds@IPRG.com




TOM REYNOLDS 718.360.8817 TReynolds@IPRG.com





INVESTMENT PROPERTY REALTY GROUP

45 Broadway, 29th Floor New York, NY 10006



IPRG

ALL BROKERS ARE NOT CREATED EQUAL.

CALL FOR A COMPLIMENTARY PROPERTY VALUATION

WWW.IPRG.COM | 718.360.8801

Investment Property Realty Group, LLC | 45 Broadway, 29th FI, New York, NY 10006



