## MIDTOWN, UPPER EAST SIDE & UPPER WEST SIDE MARKET REPORT

# JANUARY 2022

## IPRG

**MIDTOWN, UPPER EAST & UPPER WEST SIDE** 

**MIDTOWN, UPPER EAST & UPPER WEST SIDE JANUARY 2022 COMPLETE MARKET METRICS** 

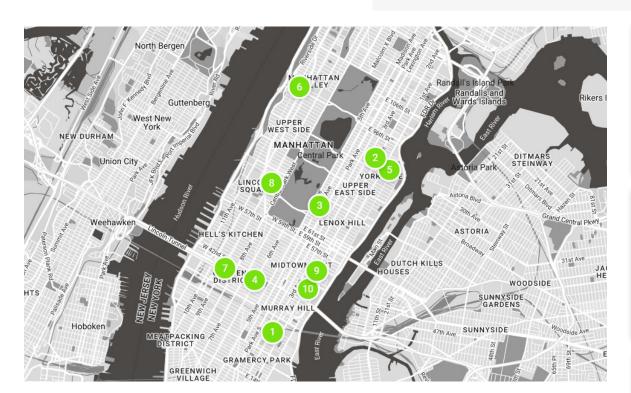
13 **TRANSACTIONS SOLD** 

133.69M

\$ VOLUME SOLD

167 UNITS SOLD

73,131 **BSF** SOLD




ADDRESS	PRICE	TOTAL UNITS	ASSET TYPE	
1 419, 421, 423 3rd Avenue	\$25,000,000	30	Mixed Use	
2 324, 326, 328 & 327 East 89th Street	\$19,000,000	40	Multi-Family	
3 829 Madison Avenue	\$17,000,000	8	Retail	
<b>4</b> 1071 Avenue Of The Americas	\$15,300,000	29	Office	
5 443 East 88th Street	\$12,000,000	25	Multi-Family	
3 258 West 97th Street	\$11,000,000	*50,500 BSF	Development	
<b>355 West 39th Street</b>	\$7,050,000	10	Mixed Use	
3 73 West 68th Street	\$6,000,000	9	Multi-Family	
<b>306 East 50th Street</b>	\$5,250,000	*15,200 BSF	Development	
310 East 50th Street	\$4,800,000	*7,431 BSF	Development	
ELECT SALES ACTIVITY ABOVE *Development Site / Buildable Square Footage				




<sup>1071</sup> AVENUE OF THE AMERICAS

Transactions between \$1,000,000 - \$50,000,000 from January 1, 2022 - January 31, 2022

Zip Codes: 10001, 10010, 10016, 10017, 10018, 10019, 10020, 10021, 10022, 10023, 10024, 10025, 10028, 10036, 10065, 10069, 10075, 10128 Neighborhoods: Carnegie Hill, Central Midtown, Central Park South, Clinton - Hell's Kitchen, Garment District, Hudson Yards, Kips Bay, Koreatown, Lenox Hill, Lincoln Square, Manhattan Valley, Murray Hill, Nomad, North Chelsea, Sutton Place, Times Square - Theatre District, Tudor City, Turtle Bay, Upper West Side, Yorkville







### **MONTH OVER MONTH**

COMPARED TO DECEMBER 2021

	# OF TRANSACTIONS	DOLLAR VOLUME	# OF UNITS	BSF SOLD
DECEMBER 2021	21	\$248,045,500	229	97,478
JANUARY 2022	13	\$133,685,000	167	73,131
% of CHANGE	🕇 -38% MoM	🖊 -46% МоМ	<b>↓</b> -27% MoM	<b>↓</b> -25% MoM

#### **YEAR OVER YEAR**

COMPARED TO JANUARY 2021

	# OF TRANSACTIONS	DOLLAR VOLUME	# OF UNITS	BSF SOLD
JANUARY 2021	26	\$174,829,581	263	0
JANUARY 2022	13	\$133,685,000	167	73,131
% of CHANGE	<b>†</b> +225% YoY	<b>†</b> +68% YoY	<b>†</b> +626% YoY	-

## Contact the Midtown, Upper East & Upper West Side Team For More Information

ZACHARY ZISKIN **718.360.0969**  ADAM Lobel 718.360.8815

JUSTIN ZEITCHIK **718.360.8827**  KYLE KATZ **718.360.8804** 

LUC VITC **718.**3

LUCAS VITOLLO **718.360.8962** 



## IPRG

## **MIDTOWN, UPPER EAST & UPPER WEST SIDE TEAM**

ADAM LOBEL

718.360.8815 ALobel@IPRG.com

**KYLE KATZ** 718.360.8804 KKatz@IPRG.com ZACHARY ZISKIN 718.360.0969 ZZiskin@IPRG.com

LUCAS

VITOLLO

718.360.8962

LVitollo@IPRG.com

JUSTIN ZEITCHIK

718.360.0969 JZeitchik@IPRG.com

MIDTOWN, UPPER EAST, & UPPER WEST SIDE TEAM

# IPRG

## MIDTOWN, UPPER EAST & UPPER WEST SIDE JANUARY 2022 REPORT

#### THE MIDTOWN, UPPER EAST & UPPER WEST SIDE TEAM

ADAM LOBEL 718.360.8815 ALobel@IPRG.com ZACHARY ZISKIN 718.360.0969 ZZiskin@IPRG.com

**KYLE KATZ** 718.360.8804 KKatz@IPRG.com

LUCAS VITOLLO 718.3608962 LVitollo@IPRG.com JUSTIN ZEITCHIK 718.360.8827 JZeitchik@IPRG.com

718.360.8801

www.IPRG.com