DOWNTOWN MANHATTAN MARKET REPORT

MULTIFAMILY







333, 335, 337 EAST 13TH ST

680 BROADWAY

206 WEST 21ST ST



105 BANK ST

ADDRE	ESS	SALE PRICE	TOTAL UNITS	NEIGHBORHOOD
1 333, 33	5, 337 East 13th Street	\$24,250,000	45	East Village
2 680 Bro	badway	\$12,100,000	6	NoHo
3 206 We	est 21st Street	\$10,200,000	47	Chelsea
4 105 Bar	nk Street	\$8,800,000	6	West Village
5 32 Corr	nelia Street	\$8,525,000	26	Greenwich Village
6 627 Eas	t 6th Street	\$5,650,000	10	East Village


* Transactions between \$1,000,000-\$50,000,000 from January 1, 2022 - March 31, 2022

* Zip Codes: 10002, 10003, 10004, 10005, 10006, 10007, 10009, 10010, 10011, 10012, 10013, 10014, 10038, 10280, 10282

* Neighborhoods: Battery Park City, Chinatown, Civic Center, East Village, Financial District, Flatiron District, Gramercy Park, Greenwich Village,

Hudson Square, Lower East Side, Little Italy, Meatpacking, NoHo, NoLIta, SoHo, South Chelsea, TriBeCa, Two Bridges, West Village

COMPLETE MUTLIFAMILY MARKET METRICS







MIXED-USE









	ADDRESS	SALE PRICE	TOTAL UNITS	NEIGHBORHOOD
0	35 Bedford Street	\$31,000,000	35	Greenwich Village
2	257 Water Street	\$24,500,000	22	Financial District
3	149 Spring Street	\$17,000,000	8	SoHo
4	496 Broadway	\$12,907,380	5	SoHo
5	280 East 10th Street	\$12,250,000	37	East Village
6	54 7th Avenue South	\$11,800,000	3	West Village
7	145 Avenue C	\$11,600,000	30	East Village
8	66 Greene Street	\$10,000,000	5	SoHo
9	58 3rd Avenue	\$10,000,000	4	East Village
10	228 West 18th Street	\$9,800,000	25	Chelsea
1	14 Maiden Lane	\$9,500,000	10	Financial District
12	32 Spring Street	\$8,800,000	9	NoLlta
13	25 Peck Slip	\$8,650,000	6	Financial District
14	76-78 Carmine Street	\$8,525,000	20	Greenwich Village
15	314 West 11th Street	\$7,500,000	3	West Village
16	166 1st Avenue	\$7,000,000	5	East Village
17	391 West Street	\$6,050,000	4	West Village
18	19 Prince Street	\$5,500,000	4	NoLlta
19	48 Eldridge Street	\$5,200,000	12	Chinatown
20	107-109 Hester Street	\$4,800,000	20	Chinatown

SELECT SALES ACTIVITY ABOVE

* Transactions between \$1,000,000-\$50,000,000 from January 1, 2022 - March 31, 2022


* Zip Codes: 10002, 10003, 10004, 10005, 10006, 10007, 10009, 10010, 10011, 10012, 10013, 10014, 10038, 10280, 10282


* Neighborhoods: Battery Park City, Chinatown, Civic Center, East Village, Financial District, Flatiron District, Gramercy Park, Greenwich Village, Hudson Square, Lower East Side, Little Italy, Meatpacking, NoHo, NoLIta, SoHo, South Chelsea, TriBeCa, Two Bridges, West Village

COMPLETE MIXED-USE MARKET METRICS



DEVELOPMENT SITES





	ADDRESS	SALE PRICE	TOTAL BSF	NEIGHBORHOOD
1	30 Thompson Street	\$13,000,000	24,890	SoHo
2	130 West 18th Street	\$9,400,000	23,815	Chelsea

* Transactions between \$1,000,000-\$50,000,000 from January 1, 2022 - March 31, 2022

* Zip Codes: 10002, 10003, 10004, 10005, 10006, 10007, 10009, 10010, 10011, 10012, 10013, 10014, 10038, 10280, 10282

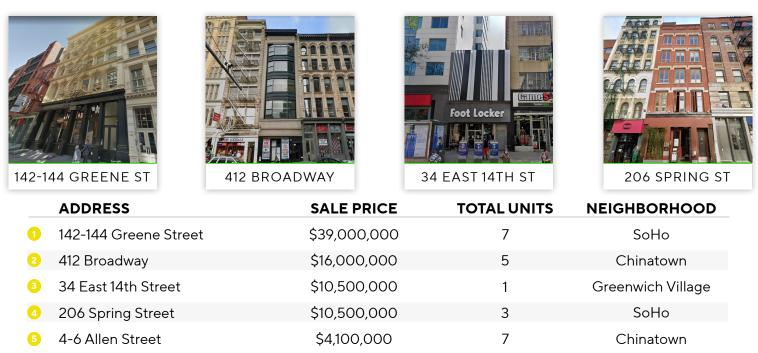
* Neighborhoods: Battery Park City, Chinatown, Civic Center, East Village, Financial District, Flatiron District, Gramercy Park, Greenwich Village,

Hudson Square, Lower East Side, Little Italy, Meatpacking, NoHo, NoLIta, SoHo, South Chelsea, TriBeCa, Two Bridges, West Village

COMPLETE DEVELOPMENT SITE MARKET METRICS



OFFICE & RETAIL



* Transactions between \$1,000,000-\$50,000,000 from January 1, 2022 - March 31, 2022

* Zip Codes: 10002, 10003, 10004, 10005, 10006, 10007, 10009, 10010, 10011, 10012, 10013, 10014, 10038, 10280, 10282

* Neighborhoods: Battery Park City, Chinatown, Civic Center, East Village, Financial District, Flatiron District, Gramercy Park, Greenwich Village,

Hudson Square, Lower East Side, Little Italy, Meatpacking, NoHo, NoLIta, SoHo, South Chelsea, TriBeCa, Two Bridges, West Village

COMPLETE OFFICE & RETAIL MARKET METRICS



\$80.10M \$VOLUME SOLD 23 UNITS SOLD

YEAR OVER YEAR

COMPARED TO Q1-2021

**Summary of Q1 Transactions in Downtown Manhattan



DOWNTOWN MANHATTAN

	MULTIFAMILY	MIXED-USE	INDUSTRIAL	DEVELOPMENT	
\$/SF	\$2,116 +101% YoY	\$976 -32% YoY	\$1,063 N/A	\$674/ BSF +203% YoY	
\$/UNIT	\$855,355 +51% YoY	\$1,227,253 -57% YoY	\$4,671,429 N/A	N/A	

For More Information, Contact:					
	ADAM LOBEL	ZACHARY ZISKIN	JUSTIN ZEITCHIK	ELI ZEMPSKY	ED NELSON
	718.360.8815	718.360.0969	718.360.8827	718.360.8553	718.360.8836



MULTIFAMILY

- 1 333, 335, 337 East 13th Street
- 2 680 Broadway
- 3 206 West 21st Street
- 4 105 Bank Street
- 5 32 Cornelia Street
- 6 627 East 6th Street

MIXED USE

- 🧿 35 Bedford Street
- 8 257 Water Street
- 🧿 149 Spring Street
- 0 496 Broadway
- 1 280 East 10th Street
- 😰 54 7th Avenue South
- 🔞 145 Avenue C
- 🙆 66 Greene Street
- ⑮ 58 3rd Avenue
- 🔞 228 West 18th Street
- 🕡 14 Maiden Lane
- 🔞 32 Spring Street
- 😰 25 Peck Slip
- 💿 76-78 Carmine Street
- 314 West 11th Street
- ₂₂ 166 1st Avenue
- 23 391 West Street
- 29 19 Prince Street
- 🐵 48 Eldridge Street

7 SUMMARY OF OUR Q1 2022 TRANSACTI 3107-109 Hester Street

- **DEVELOPMENT SITES**
- 30 Thompson Street
- 23 130 West 18th Street

OFFICE & RETAIL

- 📀 142-144 Greene Street
- 😳 412 Broadway
- 34 East 14th Street
- 206 Spring Street
- 😳 4-6 Allen Street

DOWNTOWN MANHATTAN TEAM



ADAM LOBEL 718.360.8815 ALobel@IPRG.com



ZACHARY ZISKIN 718.360.0969 ZZiskin@IPRG.com



JUSTIN ZEITCHIK 718.360.8827 JZeitchik@IPRG.com



ELI ZEMPSKY 718.360.8553 EZempsky@IPRG.com



ED NELSON 718.360.8836 ENelson@IPRG.com





DOWNTOWN MANHATTAN Q1 2022 REPORT

THE DOWNTOWN MANHATTAN TEAM

ADAM LOBEL 718.360.8815 ALobel@IPRG.com ZACHARY ZISKIN 718.360.0969 ZZiskin@IPRG.com

ELI ZEMPSKY 718.360.8553 EZempsky@IPRG.com ED NELSON 718.360.8836 ENelson@IPRG.com JUSTIN ZEITCHIK 718.360.8827 JZeitchik@IPRG.com