



CENTRAL & EAST BROOKLYN

AUGUST 2022 COMPLETE MARKET METRICS

5

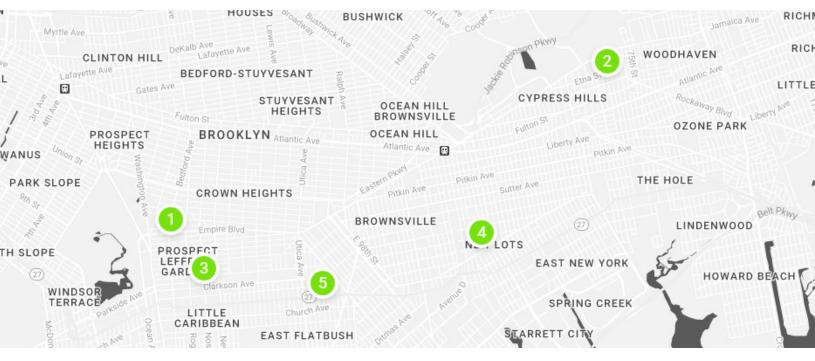
\$9.73M

40

7,040


TRANSACTIONS SOLD \$ VOLUME SOLD UNITS SOLD

BUILDABLE SF SOLD




	ADDRESS	PRICE	NEIGHBORHOOD	ASSET TYPE	UNITS
1	236 Montgomery Street	\$4,000,000	Crown Heights South	Mixed Use	27
2	54 Lincoln Avenue	\$1,977,000	East New York	Multi-Family	6
3	1193 Nostrand Avenue	\$1,300,000	Prospect Lefferts Gardens	Mixed Use	3
4	525 Georgia Avenue	\$1,250,000	East New York	Multi-Family	4
5	127 East 54th Street	\$1,200,000	East Flatbush	Development	*7,040 BSF

*Development Site / Buildable Square Footage









CENTRAL & EAST BROOKLYN

AUGUST 2022 MARKET ANALYSIS

Transactions between \$1,000,000 - \$50,000,000 from August 1, 2022 - August 31, 2022

Zip Codes: 11203, 11207, 11208, 11210, 11213, 11218, 11225, 11226, 11236

Neighborhoods: City Line, Crown Heights South, Cypress Hill, East Flatbush, East New York, Flatbush, Kensington Prospect-Lefferts-Gardens, Prospect Park

MONTH OVER MONTH

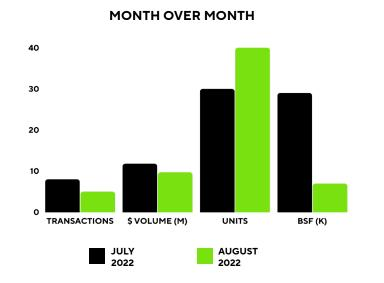
COMPARED TO JULY 2022

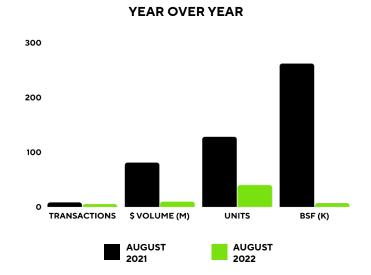
% of CHANGE	_ -38% MoM	⊥ -17% MoM	1+33% MoM	_ -76% MoM
AUGUST 2022	5	\$9,727,000	40	7,040
JULY 2022	8	\$11,790,000	30	29,150
	# OF TRANSACTIONS	DOLLAR VOLUME	# OF UNITS	BSF SOLD

YEAR OVER YEAR

COMPARED TO AUGUST 2021

% of CHANGE	↓ -38% Y₀Y	↓ -88% YoY	↓ -69% YoY	↓ -97% YoY
AUGUST 2022	5	\$9,727,000	40	7,040
AUGUST 2021	8	\$80,880,000	128	262,337
	# OF TRANSACTIONS	DOLLAR VOLUME	# OF UNITS	BSF SOLD





Contact the Central & East Brooklyn Team For More Information



CENTRAL & EAST BROOKLYN AUGUST 2022 REPORT

THE CENTRAL & EAST BROOKLYN TEAM

DEREK BESTREICH

718.360.8802 derek@iprg.com STEVE REYNOLDS

718.360.8807 steve@iprg.com TOM REYNOLDS

718.360.8817 tom@iprg.com

