



THE BRONX

OCTOBER 2022 COMPLETE MARKET METRICS

5

\$23.22M

119

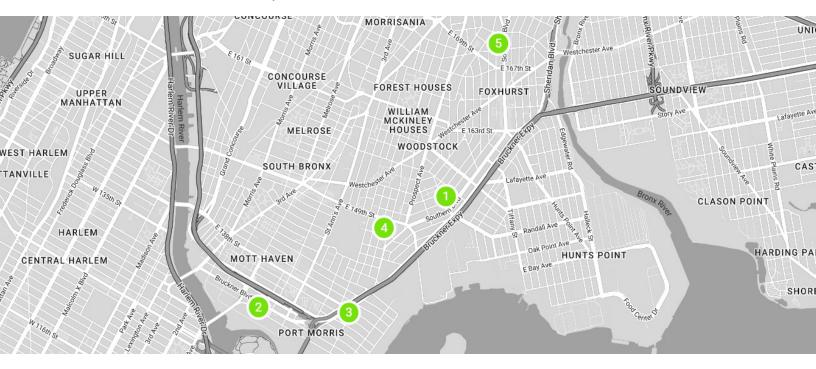
61,380

TRANSACTIONS SOLD

\$ VOLUME SOLD

UNITS SOLD

BUILDABLE SF SOLD




ADDRESS	PRICE	NEIGHBORHOOD	ASSET TYPE	UNITS
725-737 Fox Street	\$12,150,000	Longwood	Multi-Family	106
102 Bruckner Boulevard	\$6,500,000	Port Morris	Development	*54,180 BSF
760-762 East 138th Street	\$1,992,270	Port Morris	Development	*7,200 BSF
520 Wales Avenue	\$1,350,000	Mott Haven	Multi-Family	9
1220 Simpson Street	\$1,225,000	Foxhurst	Multi-Family	4

*Development Site / Buildable Square Footage









THE BRONX

OCTOBER 2022 MARKET ANALYSIS

Transactions between \$1,000,000 - \$50,000,000 from October 1, 2022 - October 31, 2022

Zip Codes: 10450, 10451, 10452, 10453, 10454, 10455, 10456, 10457, 10459, 10460, 10474

Neighborhoods: Claremont, Concourse, Concourse Village, Fairmont, Foxhurst, Highbridge, Hunts Point, Longwood, Melrose, Morris Heights, Morrisania, Mott Haven, Mount Eden, Mount Hope, Port Morris, Tremont, West Farms, Woodstock

MONTH OVER MONTH

COMPARED TO SEPTEMBER 2022

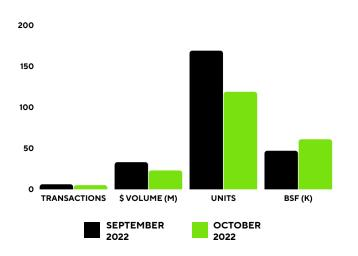
% of CHANGE	_ -17% MoM	_ -30% M₀M	_ -30% MoM	↑ +29% MoM
OCTOBER 2022	5	\$23,217,270	119	61,380
SEPTEMBER 2022	6	\$33,060,000	169	47,621
	# OF TRANSACTIONS	DOLLAR VOLUME	# OF UNITS	BSF SOLD

YEAR OVER YEAR

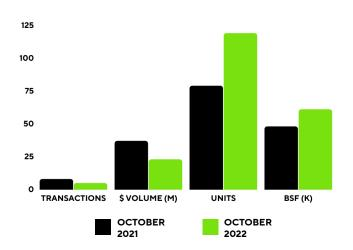
COMPARED TO OCTOBER 2021

% of CHANGE	_ -38% Y₀Y	↓ -37% YoY	+51% YoY	1 +27% YoY
OCTOBER 2022	5	\$23,217,270	119	61,380
OCTOBER 2021	8	\$37,111,571	79	48,411
	# OF TRANSACTIONS	DOLLAR VOLUME	# OF UNITS	BSF SOLD

MONTH OVER MONTH



YEAR OVER YEAR



Contact the Bronx Team For More Information



THE BRONX OCTOBER 2022 REPORT

THE BRONX TEAM

DEREK BESTREICH

718.360.8802 derek@iprg.com

BRIAN DAVILA

718.360.8849 bdavila@iprg.com LUKE SPROVIERO

718.360.8803 luke@iprg.com

JOHN LOCH

718.360.4910 jloch@iprg.com STEVE REYNOLDS

718.360.8807 steve@iprg.com

