



### **NORTH BROOKLYN**

**FEBRUARY 2023 COMPLETE MARKET METRICS** 

06

\$19.57M

10

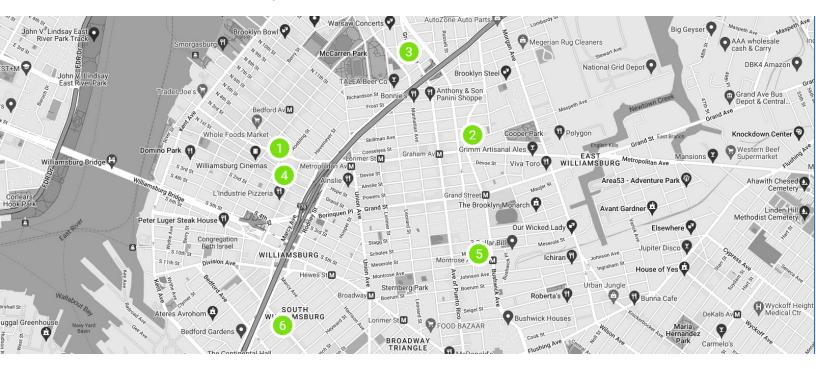
25,300

TRANSACTIONS SOLD

**\$ VOLUME** SOLD

**UNITS SOLD** 

BUILDABLE SF SOLD



	ADDRESS	PRICE	NEIGHBORHOOD	ASSETTYPE	UNITS
1	285 Metropolitan Avenue	\$6,350,000	Williamsburg	Development	* 4,680 (BSF)
2	241 Conselyea Street	\$3,550,000	Williamsburg	Development	*15,120 (BSF)
3	519 Graham Avenue	\$3,500,000	Greenpoint	Multi-Family	4
4	291 Grand Street	\$3,000,000	Williamsburg	Mixed Use	3
5	200 Meserole Street	\$1,850,000	Williamsburg	Development	* 5,500 (BSF)
6	42 Lee Avenue	\$1,325,000	Williamsburg	Mixed Use	3

 $<sup>{}^*\</sup>mathsf{Development}\,\mathsf{Site}\,/\,\mathsf{Buildable}\,\mathsf{Square}\,\mathsf{Footage}$ 









### NORTH BROOKLYN

#### **FEBRUARY 2023 MARKET ANALYSIS**

Transactions between \$1,000,000 - \$50,000,000 from FEBRUARY 1, 2023 - FEBRUARY 28, 2023

**Zip Codes:** 11206, 11211, 11222, 11249 Neighborhoods: Greenpoint, Williamsburg

#### **MONTH OVER MONTH**

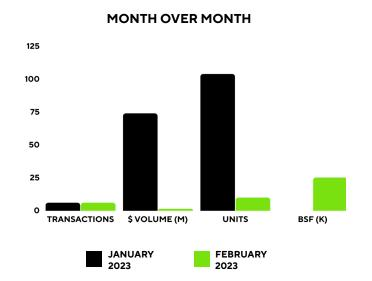
COMPARED TO JANUARY 2023

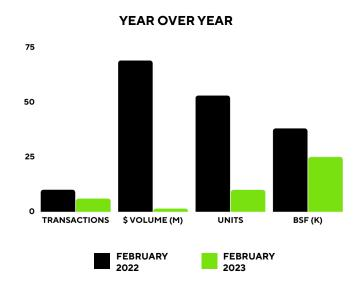
% of CHANGE	0% MoM	-98% MoM	I -90% MoM	1+100% MoM
FEBRUARY 2023	06	\$19,575,000	10	25,300
JANUARY 2023	06	\$74,742,525	104	0
	# OF TRANSACTIONS	DOLLAR VOLUME	# OF UNITS	BSF SOLD

#### YEAR OVER YEAR

COMPARED TO FEBRUARY 2023

% of CHANGE	I -40% YoY	98% YoY	81% YoY	
FEBRUARY 2023	06	\$19,575,000	10	25,300
FEBRUARY 2022	10	\$69,465,838	53	38,846
	# OF TRANSACTIONS	DOLLAR VOLUME	# OF UNITS	BSF SOLD





## **Contact the North Brooklyn Team For More Information**



# NORTH BROOKLYN FEBRUARY 2023 REPORT

#### THE NORTH BROOKLYN TEAM

DEREK BESTREICH

718.360.8802 derek@iprg.com

COREY HAYNES

718.360.1942 chaynes@iprg.com LUKE SPROVIERO

718.360.8803 luke@iprg.com

THOMAS VENTURA

718.360.2767 tventura@iprg.com DONAL FLAHERTY

718.360.8823 donal@iprg.com

SAL MONTEVERDE

718.360.5933 smonteverde@iprg.com

