



DOWNTOWN MANHATTAN

FEBRUARY 2023 COMPLETE MARKET METRICS

04

\$20.05M

10

0

TRANSACTIONS SOLD

\$ VOLUME SOLD


UNITS SOLD

BUILDABLE SF SOLD



ADDRESS	PRICE	NEIGHBORHOOD	ASSETTYPE	UNITS
83 Warren Street	\$6,000,000	TriBeCa	Multi-Family	5
134 West 18th Street	\$5,352,594	Chelsea	Retail	2
99 Stanton Street	\$5,000,000	Lower East Side	Retail	1
17 Division Street	\$3,698,000	Chinatown	Retail	2









DOWNTOWN MANHATTAN

FEBRUARY 2023 MARKET ANALYSIS

Transactions between \$1,000,000 - \$50,000,000 from FEBRUARY 1, 2023 - FEBRUARY 28, 2023

Zip Codes: 10002, 10003, 10004, 10005, 10006, 10007, 10009, 10011, 10012, 10013, 10014, 10038, 10280

Neighborhoods: Multi-Family, Retail

MONTH OVER MONTH

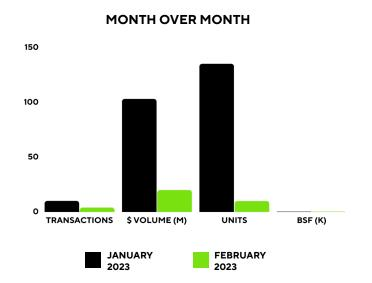
COMPARED TO JANUARY 2022

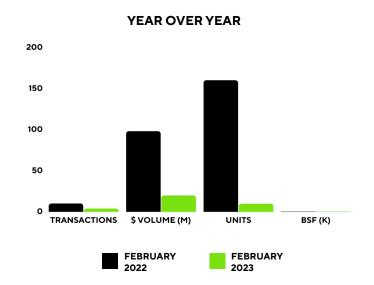
% of CHANGE	↓ -60% MoM	↓ -81% MoM	-93% MoM	0% MoM
FEBRUARY 2023	4	\$20,050,594	10	0
JANUARY 2023	10	\$103,332,500	135	0
	# OF TRANSACTIONS	DOLLAR VOLUME	# OF UNITS	BSF SOLD

YEAR OVER YEAR

COMPARED TO FEBRUARY 2022

	# OF TRANSACTIONS	DOLLAR VOLUME	# OF UNITS	BSF SOLD
FEBRUARY 2022	10	\$98,200,000	160	0
FEBRUARY 2023	4	\$20,050,594	10	0
% of CHANGE			L -94% YoY	0% YoY





Contact the Downtown Manattan Team For More Information



IPRG

DOWNTOWN MANHATTAN FEBRUARY 2023 REPORT

THE DOWNTOWN MANHATTAN TEAM

ADAM LOBEL

718.360.8815 adam@iprg.com

ELI ZEMPSKY

718.360.8553 ezempsky@iprg.com

ZACHARY ZISKIN

718.360.0969 zziskin@iprg.com

BEN CIRELLA

718.360.4941 bcirella@iprg.com JUSTIN ZEITCHIK

718.360.8827 jzeitchik@iprg.com

