



DOWNTOWN MANHATTAN

JANUARY 2023 COMPLETE MARKET METRICS

2

TRANSACTIONS SOLD

\$29.25M

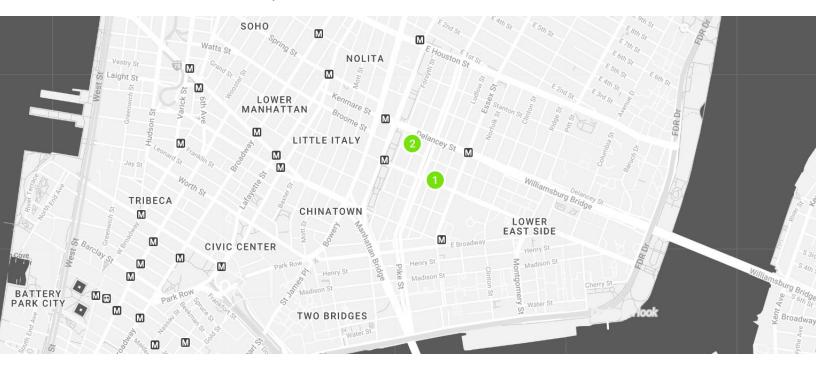
\$ VOLUME SOLD

25

UNITS SOLD

0

BUILDABLE SF SOLD



ADDRE	ESS PRICE	NEIGHBORHOOD	ASSETTYPE	UNITS	
324 Grand Street	\$23,750,000	Lower East Side	Mixed Use	22	
2 133 Eldridge Street	\$5,500,000	Lower East Side	Mixed Use	3	





DOWNTOWN MANHATTAN

JANUARY 2023 MARKET ANALYSIS

Transactions between \$1,000,000 - \$50,000,000 from JANUARY 1, 2023 - JANUARY 31, 2023

Zip Codes: 10002, 10003, 10004, 10005, 10006, 10007, 10009, 10010, 10011, 10012, 10013, 10014, 10038, 10280, 10282

Neighborhoods: Battery Park City, Chinatown, Civic Center, East Village, Financial District, Flatiron District, Gramercy Park, Greenwich Village, Hudson Square, Lower East Side, Little Italy, Meatpacking, NoHo, NoLita, SoHo, South Chelsea, TriBeCa, Two Bridges, West Village

MONTH OVER MONTH

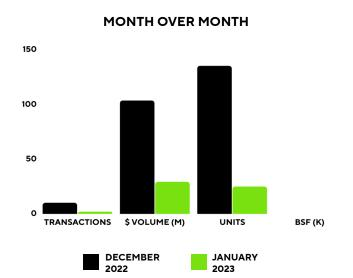
COMPARED TO DECEMBER 2022

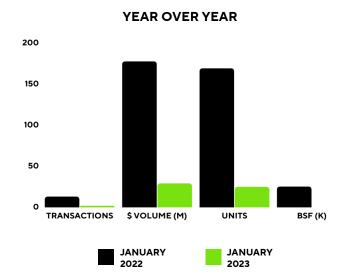
% of CHANGE	_ -80% M₀M	_ -72% MoM	_ -81% MoM	N/A
JANUARY 2023	2	\$29,250,000	25	0
DECEMBER 2022	10	\$103,332,500	135	-
	# OF TRANSACTIONS	DOLLAR VOLUME	# OF UNITS	BSF SOLD

YEAR OVER YEAR

COMPARED TO JANUARY 2022

% of CHANGE	_ -85% YoY	_ -84% YoY	_ -85% Y₀Y	_ -100% Y₀Y
JANUARY 2023	2	\$29,250,000	25	0
JANUARY 2022	13	\$177,487,380	169	24,890
	# OF TRANSACTIONS	DOLLAR VOLUME	# OF UNITS	BSF SOLD





Contact the Downtown Manhattan Team For More Information



DOWNTOWN MANHATTAN JANUARY 2023 REPORT

THE DOWNTOWN MANHATTAN TEAM

ADAM LOBEL

718.360.8815 adam@iprg.com

ELI ZEMPSKY

718.360.8553 ezempsky@iprg.com

ZACHARY ZISKIN

718.360.0969 zziskin@iprg.com

BEN CIRELLA

718.360.4941 bcirella@iprg.com JUSTIN ZEITCHIK

718.360.8827 jzeitchik@iprg.com

