NORTH QUEENS MARKET REPORT

Т

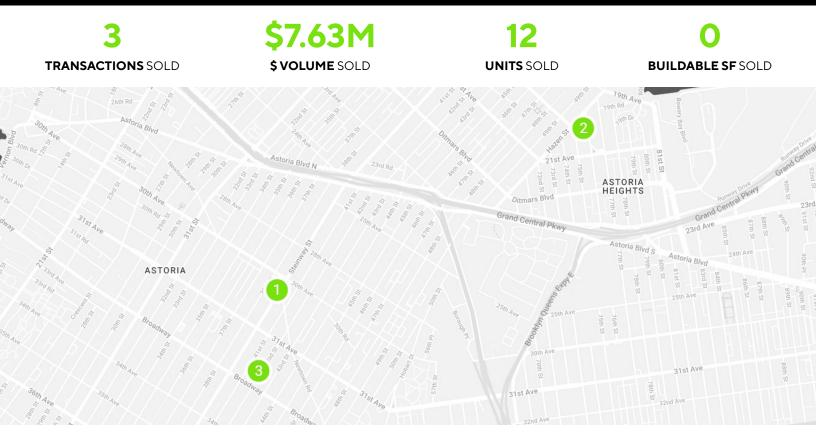
20

APRIL 2023

INVESTMENT PROPERTY REALTY GROUP



NORTH QUEENS APRIL 2023 COMPLETE MARKET METRICS



ADDRESS	PRICE	NEIGHBORHOOD	ASSETTYPE	UNITS
 30-26 Steinway Street 	\$4,300,000	South Astoria	Mixed Use	3
2 19-26 76th Street	\$1,680,000	Astoria Heights	Multi-Family	3
31-64 42nd Street	\$1,650,000	South Astoria	Multi-Family	6



NORTH QUEENS

APRIL 2023 MARKET ANALYSIS

Transactions between **\$1,000,000 - \$50,000,000** from **APRIL 1, 2023 - APRIL 30, 2023** Zip Codes: 11102, 11103, 11105, 11106, 11369, 11370, 11372 Neighborhoods: Astoria Heights, Ditmars Steinway, East Elmhurst, Jackson Heights, Old Astoria, South Astoria

MONTH OVER MONTH

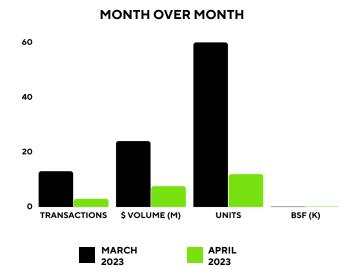
COMPARED TO MARCH 2023

% of CHANGE	🕇 -77% МоМ	🕇 -68% MoM	↓ -80% M₀M	0% MoM
APRIL 2023	3	\$7,630,000	12	0
MARCH 2023	13	\$24,201,300	60	0
	# OF TRANSACTIONS	DOLLAR VOLUME	# OF UNITS	BSF SOLD

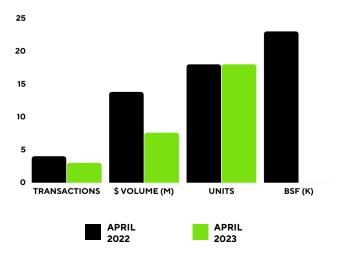
YEAR OVER YEAR

COMPARED TO APRIL 2022

% of CHANGE	🕇 -25% YoY	👃 -45% YoY	👃 -33% ҮоҮ	<mark>↓</mark> -100% YoY
APRIL 2023	3	\$7,630,000	12	0
APRIL 2022	4	\$13,826,000	18	23,750
	# OF TRANSACTIONS	DOLLAR VOLUME	# OF UNITS	BSF SOLD



YEAR OVER YEAR



Contact the North Queens Team For More Information

IPRG 3

NORTH QUEENS FEBRUARY 2023 REPORT

THE NORTH QUEENS TEAM

DEREK BESTREICH 718.360.8802 derek@iprg.com LUKE SPROVIERO 718.360.8803 luke@iprg.com DONAL FLAHERTY 718.360.8823 donal@iprg.com

SAL MONTEVERDE 718.360.5933 smonteverde@iprg.com

718.360.8801

www.IPRG.com