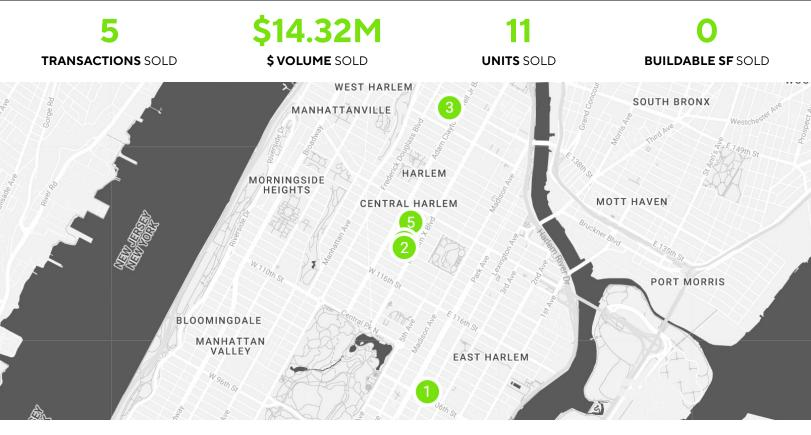
UPPER MANHATTAN MARKET REPORT

JANUARY 2024

INVESTMENT PROPERTY REALTY GROUP

IPRG

UPPER MANHATTAN JANUARY 2024 COMPLETE MARKET METRICS



ADDRESS	PRICE	NEIGHBORHOOD	ASSET TYPE	UNITS
〕 115 West 120th Street	\$4,500,000	Harlem	Multi-Family	2
2 215 West 137th Street	\$2,999,990	Harlem	Multi-Family	2
3 128 West 121st Street	\$2,800,000	Harlem	Multi-Family	2
141 West 123rd Street	\$2,525,650	Harlem	Multi-Family	3
1706 Lexington Avenue	\$1,500,000	Harlem - East	Mixed Use	2









UPPER MANHATTAN

JANUARY 2024 MARKET ANALYSIS

Transactions between \$1,000,000 - \$50,000,000 from JANUARY 1, 2024 - JANUARY 31, 2024

Zip Codes: 10025, 10026, 10027, 10029, 10030, 10031, 10032, 10033, 10034, 10035, 10037, 10039, 10040, 10044 Neighborhoods: Astor Row, Central Harlem, East Harlem, Fort George, Hamilton Heights, Harlem, Hudson Heights, Inwood, Le Petit Senegal, Manhattanville, Marcus Garvey Park, Morningside Heights, St. Nicholas Historic District, Sugar Hill, Upper Manhattan, Washington Heights, & West Harlem

MONTH OVER MONTH

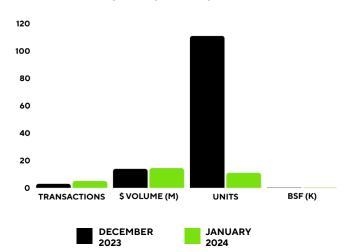
COMPARED TO DECEMBER 2023

% of CHANGE	↓ +67% MoM	👃 +3% MoM	🕇 -90% MoM	N/A
JANUARY 2024	5	\$14,325,640	11	0
DECEMBER 2023	3	\$13,900,000	111	0
	# OF TRANSACTIONS	DOLLAR VOLUME	# OF UNITS	BSF SOLD

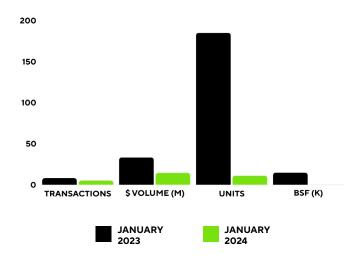
YEAR OVER YEAR

COMPARED TO JANUARY 2023

	# OF TRANSACTIONS	DOLLAR VOLUME	# OF UNITS	BSF SOLD
JANUARY 2023	8	\$33,207,239	185	14,700
JANUARY 2024	5	\$14,325,640	11	0
% of CHANGE	🕇 -38% ҮоҮ	🕇 -57% YoY	🕇 -94% YoY	<mark>↓</mark> -100% YoY



MONTH OVER MONTH



YEAR OVER YEAR

Contact the Upper Manhattan Team for More Information

DEREK BESTREICH STEVE REYNOLDS 718.360.8802 718.360.8807

 EVE REYNOLDS
 BRIAN DAVILA

 718.360.8807
 718.360.8849



UPPER MANHATTAN JANUARY 2024 REPORT

THE UPPER MANHATTAN TEAM

DEREK BESTREICH 718.360.8802 derek@iprg.com

STEVE REYNOLDS 718.360.8807 steve@iprg.com BRIAN DAVILA 718.360.8849 bdavila@iprg.com

718.360.8801

www.IPRG.com