



## **SOUTHWEST BROOKLYN**

**FEBRUARY 2024 COMPLETE MARKET METRICS** 

13

\$22.69M

**47** 

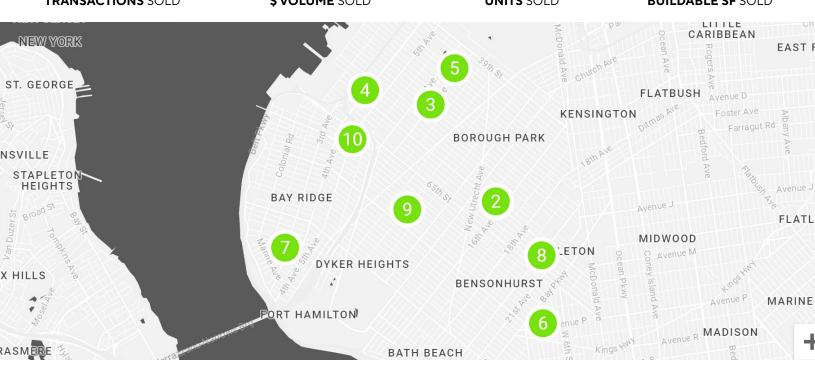
0

TRANSACTIONS SOLD

**\$ VOLUME** SOLD

UNITS SOLD

BUILDABLE SF SOLD



ADDRESS	PRICE	NEIGHBORHOOD	<b>ASSET TYPE</b>	UNITS
) 1541 60th Street	\$3,500,000	Borough Park	Industrial	1
1533 60th Street	\$2,400,000	Borough Park	Industrial	1
5214 8th Avenue	\$2,070,000	Sunset Park	Mixed Use	3
5812 4th Avenue	\$1,900,000	Sunset Park	Mixed Use	3
759 44th Street	\$1,680,000	Sunset Park	Multi-Family	4
1584 West 10th Street	\$1,650,000	Bensonhurst	Multi-Family	4
9212 3rd Avenue	\$1,650,000	Bay Ridge	Mixed Use	6
6203 20th Avenue	\$1,647,000	Borough Park	Mixed Use	3
1105 72nd Street	\$1,420,000	Dyker Heights	Multi-Family	6
6727 5th Avenue	\$1,350,000	Bay Ridge	Mixed Use	3

SELECT SALES ACTIVITY ABOVE









### **SOUTHWEST BROOKLYN**

#### **FEBRUARY 2024 MARKET ANALYSIS**

Transactions between \$1,000,000 - \$50,000,000 from FEBRUARY 1, 2024 - FEBRUARY 29, 2024

**Zip Codes:** 11204, 11209, 11214, 11218, 11219, 11220, 11232, 11228

Neighborhoods: Bath Beach, Bay Ridge, Bensonhurst, Borough Park, Dyker Heights, Sunset Park

#### MONTH OVER MONTH

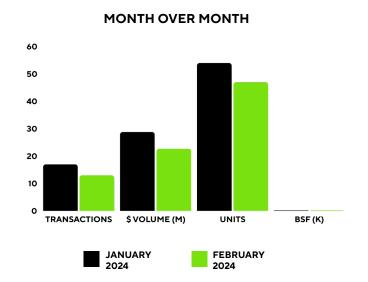
COMPARED TO JANUARY 2024

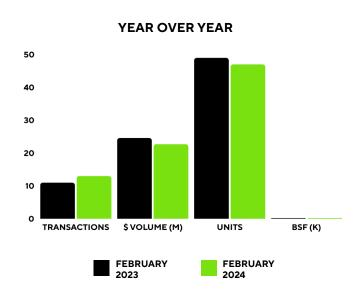
% of CHANGE	<b>_</b> -24% MoM	<b>⅃</b> -21% MoM	<b>⅃</b> -13% MoM	N/A	
FEBRUARY 2024	13	\$22,695,000	47	0	
JANUARY 2024	17	\$28,823,800	54	0	
	# OF TRANSACTIONS	DOLLAR VOLUME	# OF UNITS	BSF SOLD	

#### YEAR OVER YEAR

COMPARED TO FEBRUARY 2023

% of CHANGE	↑ +18% YoY	<b>_</b> -8% Y₀Y	<b>_</b> -4% YoY	N/A
FEBRUARY 2024	13	\$22,695,000	47	0
FEBRUARY 2023	11	\$24,620,000	49	0
	# OF TRANSACTIONS	DOLLAR VOLUME	# OF UNITS	BSF SOLD





## **Contact the Southwest Brooklyn Team for More Information**





# **SOUTHWEST BROOKLYN FEBRUARY 2024 REPORT**

#### THE SOUTHWEST BROOKLYN TEAM

DEREK BESTREICH

718.360.8802 derek@iprg.com

TOBY WARING

718.360.8837 TWaring@iprg.com LUKE SPROVIERO

718.360.8803 luke@iprg.com

MATT DITTMEIER

718.360.1331 Matt@iprg.com ADAM LOBEL

718.360.8815 adam@iprg.com

